Journal of Cancer Diagnosis

Review of Thyroid Cancer Diagnosis

Edwin Kaplan*

Department of Thyroid and Breast Surgery, Hebei General Hospital A f liated to Hebei Medicine University, Shijiazhuang 050051, Hebei Province, China

Abstract

O}^ [- c@^] !^cœ|^}c, |i^-c@!^æc^}i} * di•[!å^!• c@æc @æç^ à^^} [} c@^ !i*^i} !^kA^c ^æ!• i• c@^![iå }[å`|^. A -!^`^}c åiæ*}[•ci& c^&@}i`^-[!|[&æci}*æ}åiâ^?ci^i}*c@^![iå }[å`|^•i• `|c!æ•[`}åi{æ*i}*. Ÿ^c, ic cæ\^• ci {^æ}å]!^•^}c• åi &`|c!æ•[`]åi{a*i}*. Ÿ^c, ic cæ\^• ci {^æ}å]!^•^}c• åi &`|c!æ•[`]åi{a*}a*c*a*][-c@^+|iå]]@[c[•. A`c[{&c^å, å^]}}åàaa|^, æ}å {^c@[å• æ!^ !^``i!^å -[! æ&&`!æc^]^ ^cæi*æi}* `|c!æ•[`]å] i&c`!^•. Ü^&}c å^co^1[] {^}c• i} å^a^] |@; {^c@[å• æ!^ !^``i!^å -[! æ&&`!æc^]^ ^cei*æi}* `|c!æ•[`]å] i&c`!-eiååå åiæ*][•ci& (CAD)] ![*!æ{{^• c@æc å^æ} &[{]|^c^}:@a}^i a*c^^![iå] * a*co^1[iå] [å`|^•. Y^ !^cei^_A a*co^1[i*a*i^*] [a*i]**a} a*co^1[i*a*i]**a} a*i] li&æci[} • [-å^^] |^æ!}i} : a*co^1![iå &&a*i]**a}å åi•&`••^å c@^ *c`å^e *[æ]•.

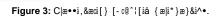
Ke ords: ing a state of the لمعروف ويعمله Introd alon محر والد ، _{الع}رو ، در خراف المراجع المراجع المراجع المراجع المراجع الم ţ 1.0t - ~ • t •, • () Ĩų T Ę. .]. .]. Y. H. 1 ,**#** a, 0 k R 1.59 1 -∎ t •

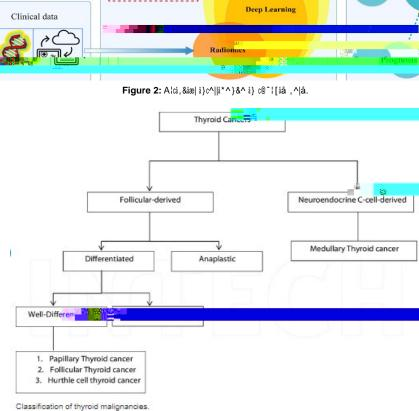
> *Corresponding author: Edwin Kaplan, Department of Thyroid and Breast Ù^{*}i*^i^, H^à^i G^}/i@| H[•]icæ| A |iɛɛt^å c[H^à^i M^åi&i}^ W}iç^i•ic^, Ù@iiæ:@˜æ}* 050051, H^à^i P¦[çi}&^, C@i}æ, E-{æi!: Kæ]|æ}1833010@163.&[{

> Received: 01-Mæ[^]-2023, Mæ)[×]•&¦å]c N[: \&å-23-92189, Editor Assigned: 04-Mæ[^]-2023, P¦^ QC N[: \&å-23-92189(PQ), Reviewed: 18-Mæ[^]-2023, QC N[: \&å-23-92189, Revised: 22-Mæ[^]-2023, Mæ)[×]•&¦å]c N[: \&å-23-92189(Ü), Published: 29-Mæ[^]-2023, DOI: 10.4172/2476-2253.1000183

> Citation: Kæ]|æ} E (2023) Ü^çi^, [-V@^^{ia Cæ}&^ Diæ*}[•i•. J Cæ}&^ Diæ*} 7: 183.

> Copyright: î 2023 Kaplan E. V@i• i• æ} []^}-æ&&^•• æld&|^ åi•cliàč^å `}å^! c@^ c^! {• [- c@^ C!^ædç^ C[{ []• Accliàčd[] Li&^}•^, @i&@]^! {ic• `}!^•cli&c^å `•^, åi•cliàčd[], æ}å !^]![åč&d[]i}æ}^ {^åič{,]![çiå^å c@^ [li*i}æ]æč@[!æ}å •[`!&^ æ!^ &!^å.





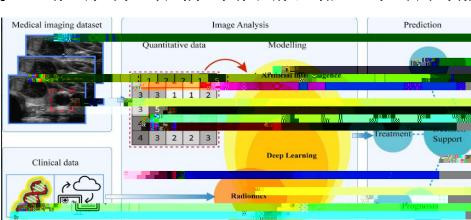
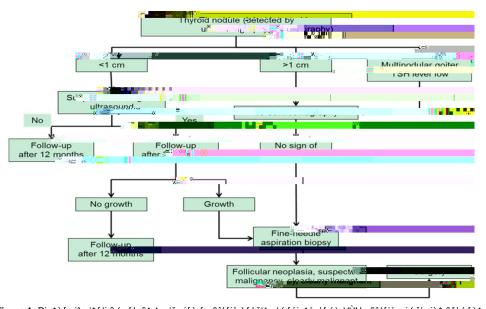


Figure 1: Diæ*}[•ci& æ|*[iac@{ -[:c@^^çæ|`æci[} [-c@^:[iå }[å`|^• ({ [åi,^å -:[{). VÙH: c@^:[iå-•ci{ "æci}* @[:{[}^.



Page 2 of 4



J Cancer Diagn, an open access journal

Page 4 of 4

9. Ni&@[|•[} ÙA, B^æ•|^^ MB, B¦æ {àǎi||æ E, Hæ•|^c[} PÙ, C[|à⁺ VX, ^c æ|. (2002) Ù {æ|| &^|| {}* &æ!&iài}[{æ (ÙCLC): æ &liài&[]æc@[|[*i& •c⁺å⁺ [- 100 &æ•^• jc@ •^{*}i⁺i&æ| •]^&i {^}•. A { J Ù⁺i⁺ Pæc@[| 26: 1184-97.

Citation: Kaplan E (2023) Review of Thyroid Cancer Diagnosis. J Cancer Diagn 7: 183.

- 10. Liĩ Ỹ, Yæ}* H, Li Q, M&G^∞i*æ} MJ, Bæ|æ*゙¦゙}æ∞®æ} ϔ ^c æ| (2018) Üæåi[|[*i& F^æc゙¦^• [- Ù {æ|| Pັ| { [}æ¦^ N[å č|^• æ}å Lັ}* Cæ}&^\ Üi•\ i} c@^ Næċi[]æ| Lັ}* Ù&¦^^}i} V!iæ|. Üæåi[|[*î 286: 298-306.
- 11. Nä••^} A, Ü&® čc VCB, H^`|^ F (2002) Di•&li{i}æi}* àæ•æ| &^|| &æ!&i}[{æ: -![{ ie• •`!![`}åi}* ci••`^ à^ Üæ{æ}•]^&c![•&[]^. J[`!}æ| [- !}ç^•ci*æciç^ D^!{æc[[[*^ 119: 64-69.
- B[åæ}^•^ B, Ùiļç^i!æ FL, Zæ}*æ![ÜA, Pæ&@^&[MVV, Pæ•``æ|`&&i CA, ^c æ].
 (2012) Di•&li {i}æi[] [- àæ•æ] &^|| &æ!&i] {æ æ}å {^|æ}[{æ -'i[{ }[! {æ] •\i} ài[]•i^• i} çi:[0!;[`*0 Üæ {æ} •]^&:[[•&[]^ æ}å]ii}&i]æ] &[{][}^}c analysis. P@[c[{^åi&i}^ æ}å Læ•^! Ù`!*^!^ 30: 381-387.
- 13. F¦æ}\ CJ, Ü^åå DCB, Gæ}•|^¦ VÙ, M&C¦^^¦^ ÜL (1994) C@æ¦æ&c^\i:æci[} [-@`{æ}à\^æ•cài[]•^•]^&i{^}• j∞@}^æ¦-IÜ Üæ{æ}-•]^&c![•&[]^. A}æ|^cå&æ| C@^{i•cl^66: 319-326.
- 14. H^{*}æ}^{*} ZY, M&Yi||iæ { A, L^{*}i H, M&L^æ} DI, Læ { Ù, ^c æ|. (2003) N^æ¦-i}-¦æ¦^å Üæ { æ} •]^&c¦[-&[]^ -[i []ci&æ| åiæ* } [•i• [-|^{*}}* &æ}&A^!. I}c^!}æci[}æ| J[^{*}i}æ| [- Cæ}&^! 107: 1047-1052.

 $15. B^{+} \\ \\ \oplus [[c M\dot{U}, Z@^{+} Y, Li] K (2015) C@x! \\ \\ \oplus & c^{i} \\ \\ \oplus & c^{i} \\ \\ \oplus & a^{i} \\$